Cutaneous Lymphoma Foundation Patient Educational Forum Memphis

Topical Treatment Options for Mycosis Fungoides

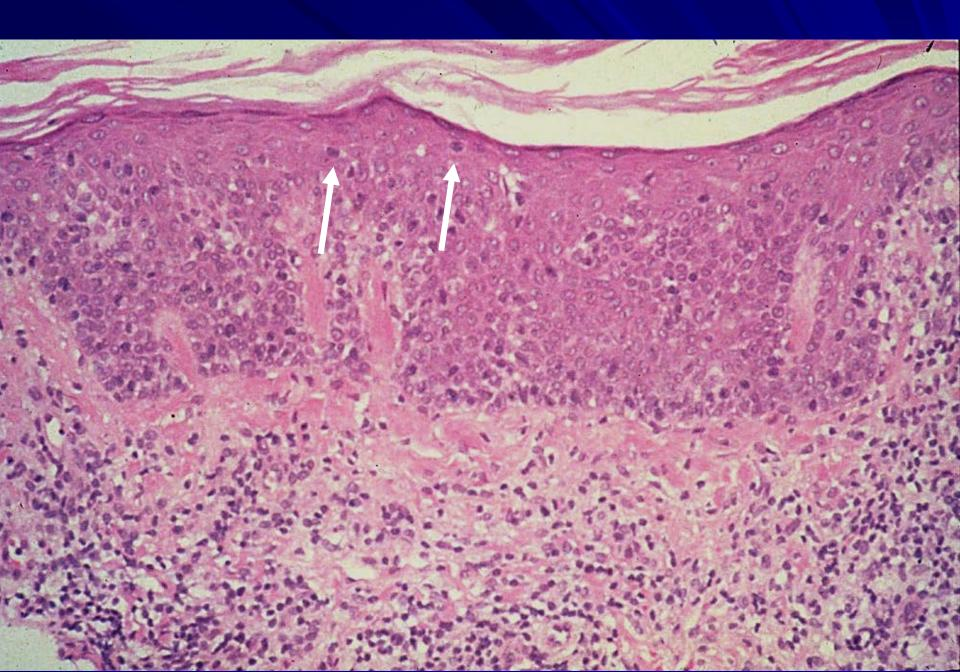
John A. Zic, M.D.

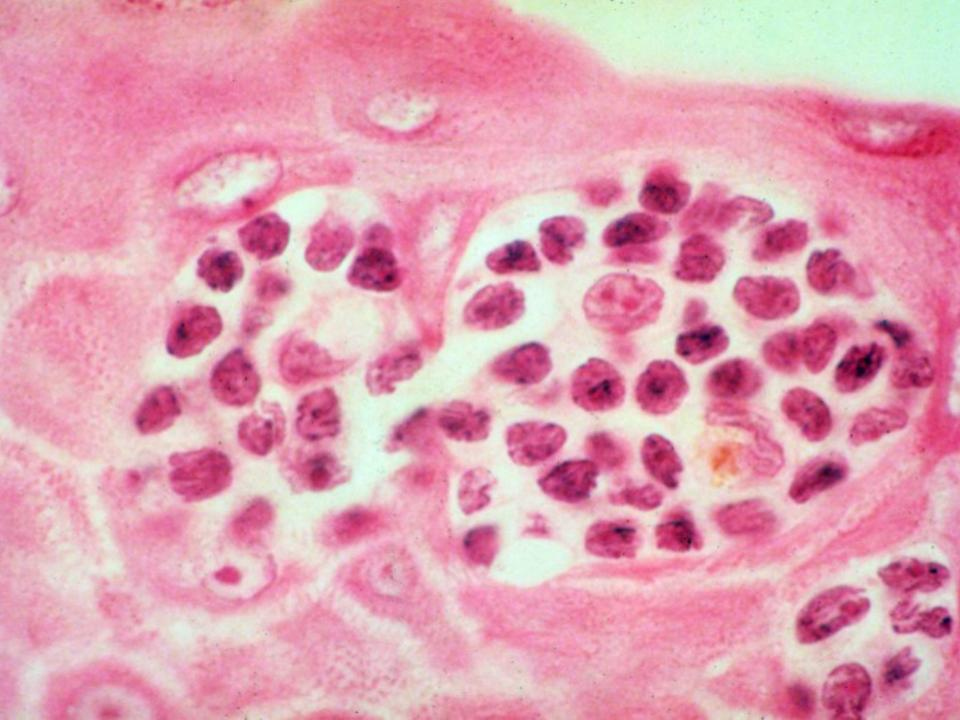
Vanderbilt University Medical Center

Nashville, Tennessee



MYCOSIS FUNGOIDES





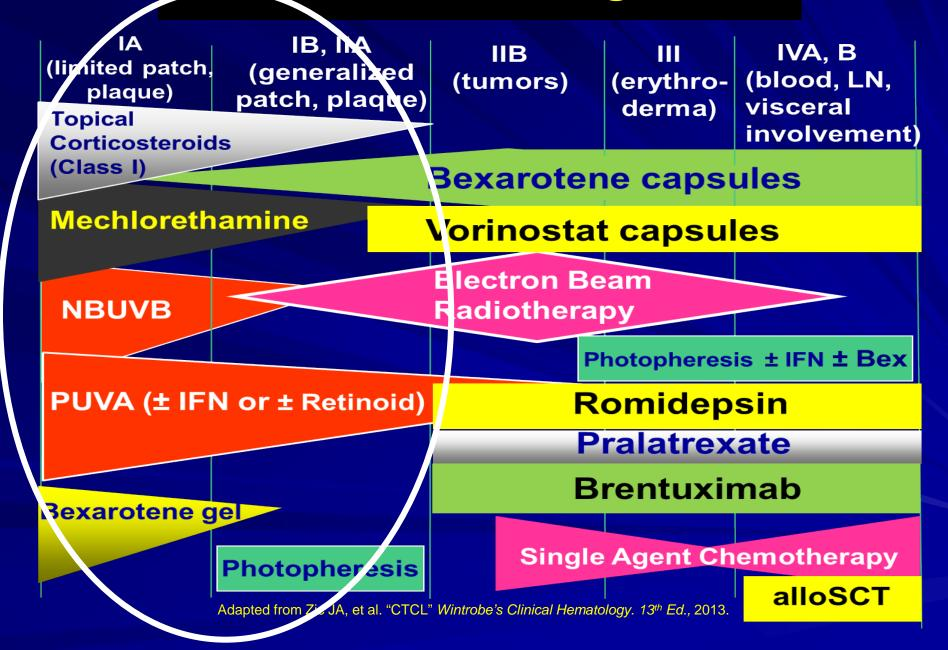
The words of CTCL

- Patch = flat discoloration > 1 cm
- Plaque = raised flat-topped discoloration

> 1cm "thicker than a tie"

- Tumor = raised dome shaped lesion > 1 cm
- Erythroderma = redness spread > 80% body

MF/SS Treatment Algorithm



Super Potent Topical Steroids (Clobetasol or Betamethasone) Pros Cons

- Less expensive
- Twice daily application
- Usually for 8 weeks
- Great for limited patches

- May thin the skin
- Helps itching temporarily
- Greasy
- Not too effective for plaques
- Not a good option for widespread lesions
- Does not prevent new lesions

Bexarotene 1% Gel

Pros Cons

No skin thinning

- More expensive
- May take months to respond
- Irritation, redness
- Applied 3-4x daily
- Not a good option for widespread lesions
- Does not prevent new lesions

Topical Nitrogen Mustard* (Compounded ointment or Valchlor Gel) Pros Cons

- Once daily application
- Very good for limited patches or thin plaques
- No skin thinning

- More expensive
- May take months to respond
- Not too effective for thick plaques
- Irritation
- Minority of patients develop allergic rash
- Does not prevent new lesions

* Mechlorethamine

Phototherapy

Narrowband UVB & PUVA

Pros Cons

- Treats entire skin
- Prevent new lesions
- NBUVB great for patches
- PUVA great for thin plaques

- Expensive co-pays
- Travel to office
- Increased skin cancer risk (PUVA)
- Sunburn reactions
- Psoralen pills → nausea

Electron Beam Radiation Localized & Total Skin

Pros

- Highly effective
- Treats tumors and thick plaques
- Great option for widespread lesions
- New lower dose regimens (12-15 visits for total skin)

Cons

- Sunburn-like skin pain
- Expensive
- Limited availability for total skin radiation
- Travel to cancer center for daily treatments
- Relapse is common

Summary Topical Treatments for Mycosis Fungoides

- Limited Patches: Topical steroids or nitrogen mustard
- <u>Limited Plaques</u>: Topical nitrogen mustard, PUVA phototherapy, Localized radiation
- Widespread patches: Narrow band UVB phototherapy
- Widespread plaques: PUVA phototherapy, Total skin electron beam radiation, other systemic treatments